

Date:	_Type:
Firm Name:	
Project:	

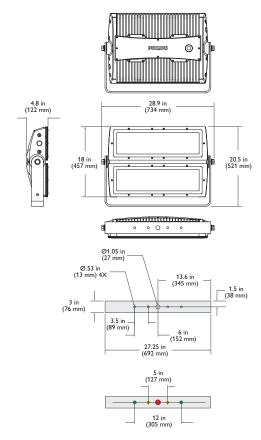
# eW Reach Powercore gen2

5° x 17° asymmetric spread lens

Premium long-throw exterior LED floodlight with solid white light

eW Reach Powercore gen2 combines all the benefits of LED-based lighting and control in an elegant fixture specifically designed for large-scale installations, such as skyscrapers, casinos, bridges, piers, public monuments, and themed attractions. With significantly more lumen output than any other competitive fixture and unprecedented light projection, this powerful fixture represents the next generation in exterior illumination. Fixtures are available in a warm 2700 K or a cool 4000 K. Custom configurations with custom channels of white or color LED sources are also available to support special applications.

- Integrates Powercore technology —
  Powercore technology rapidly, efficiently, and
  accurately controls power output to fixtures
  directly from line voltage.
- Unparalleled light output Fixtures produce thousands of lumens and throw light hundreds of feet. eW Reach Powercore gen2 offers legitimate LED-based white light illumination of large-scale structures and objects.
- Versatile optics Exchangeable spread lenses of 8°, 13°, 23°, 40°, 63°, and an asymmetric 5° x 17° support a variety of photometric distributions for a multitude of applications, including spotlighting, wall grazing, and asymmetric wall washing. Bezel and gasket are included with spread lenses for easy user installation.
- Unique split design Spread lenses fit over each half of the fixture to support diffuser combinations. For instance, you could use one spread lens on the fixture's lower half to bathe a large façade with light at street level, and a different spread lens to project light hundreds of feet up the building's walls.



- Simple fixture positioning Rugged, slimprofile mounting bracket allows simple positioning and fixture rotation through a full 360°. Side locking bolts reliably secure fixture with a standard wrench.
- Universal power input range eW Reach Powercore gen2 accepts a universal power input range of 100 – 240 VAC, allowing consistent installation in any location around the world.

For detailed product information, please refer to the eW Reach Powercore gen2 Product Guide at www.philipscolorkinetics.com/ls/essentialwhite/ ewreach/



## **Specifications**

Due to continuous improvements and innovations, specifications may change without notice.

	•		
Item	Specification	2700 K*	4000 K*
Output	Lumens†	4,678	5,797
	Efficacy (Im / W)	37.8	47.1
	CRI	81	81
	Lumen Maintenance‡	60,000 hours L <sub>70</sub> @ 25° C 9	0,000 hours L50 @ 25° C
Electrical	Input Voltage	100 – 240 VAC, auto-switching, 50 / 60 Hz	
	Power Consumption	250 W maximum at full output, steady state	
	Power Factor	.989 @ 120 VAC	
Control		On / Off	
Physical	Dimensions (Height x Width x Depth)	20.5 x 28.9 x 4.8 in (521 x 73	34 x 122 mm)
	Weight	75 lb (34 kg)	
	Effective Projected Area (EPA)	0.42 m <sup>2</sup>	
	Housing	Die-cast aluminium, powder-coated finish	
	Lens	Tempered glass	
	Fixture Connections	6 ft (1.8 m) Leader Cable	
	Temperature Ranges	-40° – 122° F (-40° – 50° C) Operating -4° – 122° F (-20° – 50° C) Startup -40° – 122° F (-40° – 50° C) Operating	
	Fixture Run Lengths	To calculate fixture run lengths and total power consumption for your specific installation, download the Configuration Calculator from www.philipscolorkinetics.com/support/install_tool/	
	Humidity	0 – 95%, non-condensing	
Certification	Certification	UL / cUL, FCC Class A, CE, PSI	
and Safety	Environment	Dry / Damp / Wet Location, IP66	

<sup>\*</sup> Correlated color temperature (CCT) complies with ANSI C78.377-2008 for the chromaticity of solid state lighting products.









‡ L70 = 70% lumen maintenance (when light output drops below 70% of initial output).  $L_{50}$  = 50% lumen maintenance (when light output drops below 50% of initial output). Ambient luminaire temperatures specified. Lumen maintenance calculations are based on lifetime prediction graphs supplied by LED source manufacturers. Calculations for white-light LED fixtures are based on measurements that comply with IES LM-80-08 testing procedures. Refer to www.philipscolorkinetics. com/support/appnotes/lm-80-08.pdf for more information.

# **Fixtures and Accessories**

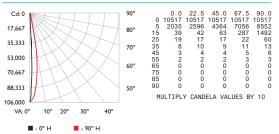
Item	Туре	Item Number	Philips 12NC
eW Reach Powercore gen2 Includes 6 ft (1.8 m) Leader Cable	2700 K	523-000044-50	910503703936
	4000 K	523-000044-52	910503703937
Replacement Leader Cable 6 ft (1.8 m)	UL / cUL	108-000046-00	910503700621
	CE / PSE	108-000046-01	910503700622
Spread Lens with bezel	8°	120-000068-05	910503700511
	13°	120-000068-00	910503700506
	23°	120-000068-01	910503700507
	40°	120-000068-02	910503700508
	63°	120-000068-03	910503700509
	Asymmetric (5° x 17°)	120-000068-04	910503700510

Use Item Number when ordering in North America.

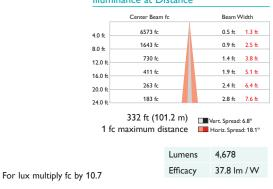
### **Photometrics**

2700 K, 5° x 17° asymmetric spread lens, half unit

#### Polar Candela Distribution

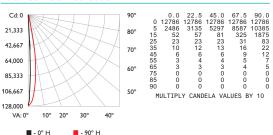


#### Illuminance at Distance



# 4000 K, $5^{\circ}$ x $17^{\circ}$ asymmetric spread lens, half unit

#### Polar Candela Distribution



	Center Beam fc	Beam W	/idth
.0 ft	7991 fc	0.5 ft	1.3 ft
0 ft	1998 fc	0.9 ft	2.6 ft
2.0 ft	888 fc	1.4 ft	3.8 ft
5.0 ft	499 fc	1.9 ft	5.1 ft
0.0 ft	320 fc	2.4 ft	6.4 ft
1.0 ft	222 fc	2.8 ft	7.7 ft
	366 ft (111.6 m)		

Lumens	5,797
Efficacy	47.1 lm / W



Philips Color Kinetics 3 Burlington Woods Drive Burlington, Massachusetts 01803 USA Tel 888.385.5742 Tel 617.423.9999 Fax 617.423.9998 www.philipscolorkinetics.com

 $\label{eq:copyright @ 2009 - 2012 Philips Solid-State Lighting Solutions, Inc. \ All \ rights \ reserved.$ Chromacore, Chromasic, CK, the CK logo, Color Kinetics, the Color Kinetics logo, ColorBlast, ColorBlaze, ColorBurst, eW Fuse, ColorGraze, ColorPlay, ColorReach, iW Reach, eW Reach, DIMand, Essential White, eW, iColor, iColor Cove, IntelliWhite, iW, iPlayer, Optibin, and Powercore are either registered trademarks or trademarks of Philips Solid-State Lighting Solutions, Inc. in the United States and / or other countries. All other brand or product names are trademarks or registered trademarks of their respective owners. Due to continuous improvements and innovations, specifications may change without notice. DAS-000031-08 R05 12-12